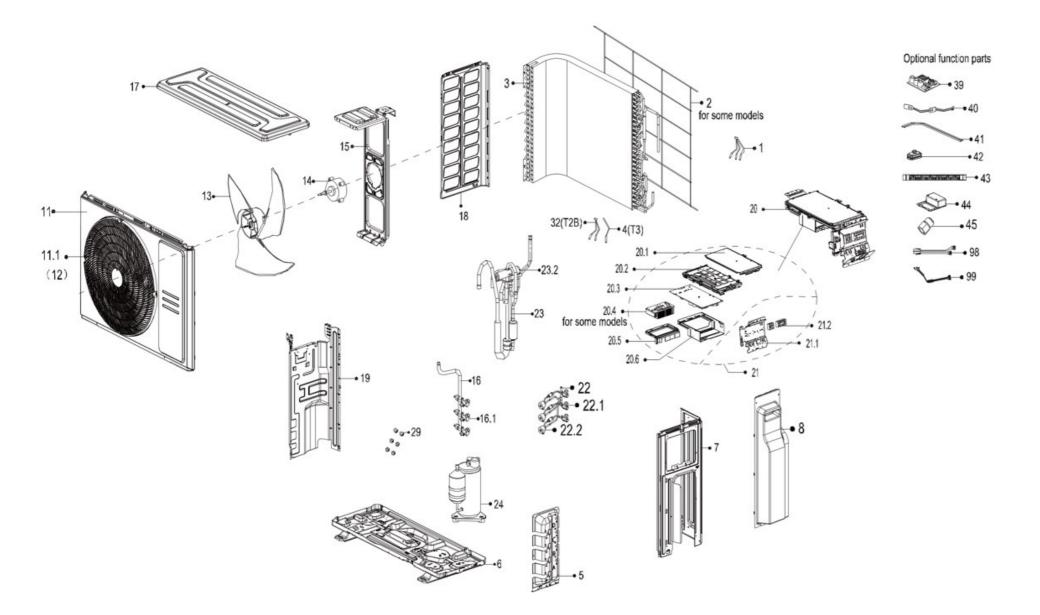
Rinnai Pro Series Multi Room Outdoor (MON3H07B)

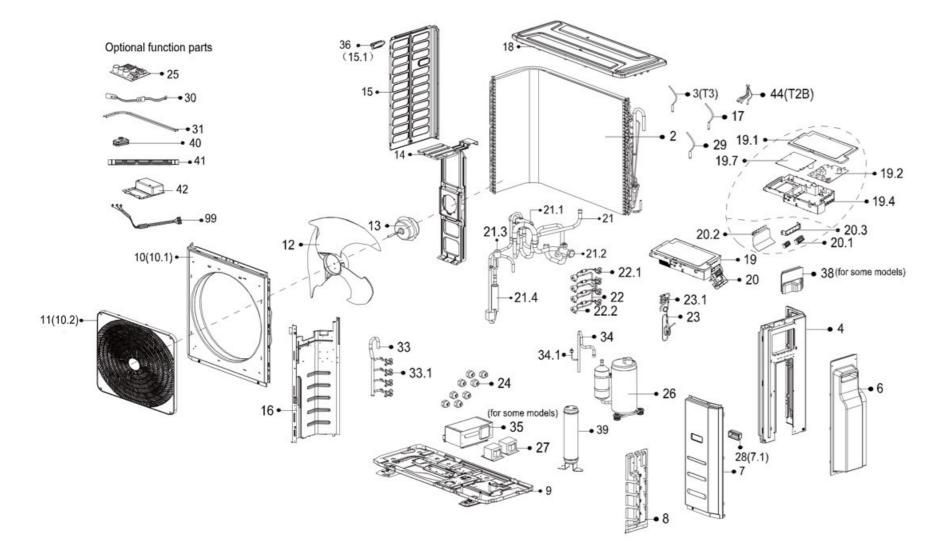
This diagram is provided to assist you to identify parts if replacement is necessary. Contact your place of purchase or the manufacturer to enquire about parts, availability and/or service.



	Description	Part No.
	Combination sensor	14165
	Rear net	
Τ	Condenser assembly	
	Valve plate	
Τ	Chassis assembly	
	Right clapboard assembly	
	Big handle	
	Front panel	
	Air outlet grille	
	Axial flow fan	
	Brushless DC motor	14127
	Fan motor support	
	Gas valve assembly	
	Gas valve	
	Top cover assembly	
	Left support	
	Partition board assembly	
	Electronic control box assembly	14176
	Electronic control box cover	
	Electronic installing box	
	Main control board sub-assembly	
	Electronic control box support	
	Electronic installing box sub-assembly	
	Terminal board sub-assembly	14173
	Terminal board	
	Terminal	
	Wire joint	
	Keyboard box sub-assembly	
	Keyboard sub-assembly	
	Liquid valve sub-assembly	
	Liquid valve	
	Electronic expansion valve	
	4-way valve assembly	
	4-way valve	
	DC inverter rotary compressor	
	Copper nut	
	Copper nut	
	Pipe temperature sensor	14155
	DR module box sub-assembly	
	Pipe joint sub-assembly	
	Pipe joint sub-assembly	
	Compressor wire sub-assembly	

Rinnai **Pro Series Multi Room Outdoor (MON4H09B)**

This diagram is provided to assist you to identify parts if replacement is necessary. Contact your place of purchase or the manufacturer to enquire about parts, availability and/or service.



Ref.	Description	Part No.
1	Rear net	
2	Condenser assembly	
3	Pipe temperature sensor	14162
4	Rear right clapboard assembly	
6	Shield	
7	Front right clapboard assembly	
7.1	Handle	
8	Valve plate	
9	Chassis assembly	
10	Front panel	
11	Air outlet grille	14167
12	Axial flow fan	
13	Brushless DC motor	14149

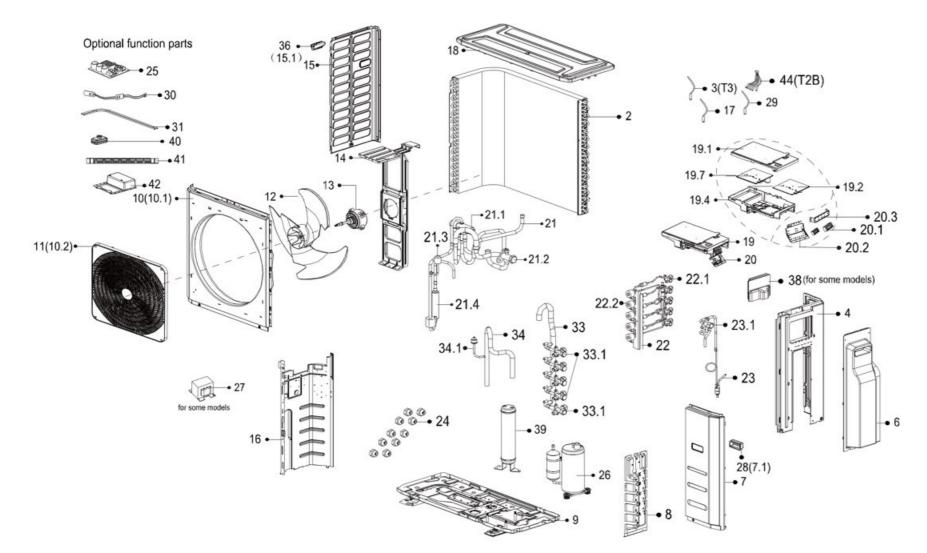
Ref.	Description	Part No.
14	Fan motor support sub-assembly	
15	Left side plate assembly of cabinet	
15.1	Small handle	
16	Partition board sub-assembly	
17	Room temperature sensor	14164
18	Top cover assembly	
19	Electronic control box sub-assembly	14177
19.1	Cover of electronic control box	
19.2	Main control board sub-assembly	
19.4	Electronic installing box	
19.7	Inverter control board sub-assembly	
20	Terminal board sub-assembly	14174
20.1	Terminal	

Ref. 20.1 20.2 20.3 21 21.1 21.2 21.3 21.4 22 22.1 22.2 23 23.1 24 24 24 26 27 29 33 33.1 33.1 34 34.1 39 42 43 43 43 43 44 99

Description	Part No.
Terminal	
Terminal board	
Terminal board	
4-way valve assembly	
4-way valve	
Gas valve	
Pressure switch	14183
Muffler sub-assembly	
Liquid valve assembly	
Liquid valve	
Electronic expansion valve sub-assembly	
Liquid valve assembly	
Liquid valve	
Copper nut	
Copper nut	
Copper nut	
DC inverter rotary compressor	
Reactor	
Discharge temperature sensor	14159
Gas valve assembly	
Gas valve	
Gas valve	
Suction pipe assembly	
Pressure switch	14182
Accumulator for cylinder	
DR module box sub-assembly	
Pipe joint sub-assembly	
Pipe joint sub-assembly	
Pipe joint sub-assembly	
Pipe joint sub-assembly	
Pipe temperature sensor	14154
Compressor wire sub-assembly	

Rinnai **Pro Series Multi Room Outdoor (MON5H11B)**

This diagram is provided to assist you to identify parts if replacement is necessary. Contact your place of purchase or the manufacturer to enquire about parts, availability and/or service.



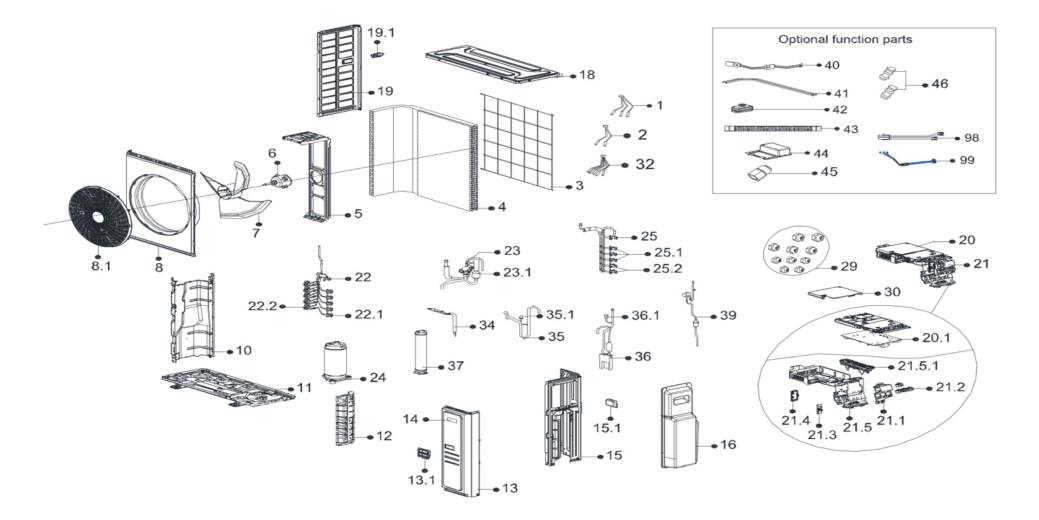
Ref.	Description	Part No.
1	Rear net	
2	Condenser assembly	
3	Pipe temperature sensor	14162
4	Rear right clapboard assembly	
6	Shield	
7	Front right clapboard assembly	
7.1	Handle	
8	Valve plate	
9	Chassis assembly	
10	Front panel	
11	Air outlet grille	
12	Axial flow fan	
13	Brushless DC motor	14149

Ref.	Description	Part No.
14	Fan motor support sub-assembly	
15	Left side plate assembly of cabinet	
15.1	Small handle	
16	Partition board sub-assembly	
17	Room temperature sensor	14160
18	Top cover assembly	
19	Electronic control box sub-assembly	14178
19.1	Cover of electronic control box	
19.2	Main control board sub-assembly	
19.4	Electronic installing box	
19.7	Inverter control board sub-assembly	
20	Terminal board sub-assembly	14175
20.1	Terminal	

Description	Part No.
Terminal board	
Terminal board	
4-way valve assembly	
4-way valve	
Gas valve	
Pressure switch	14183
Muffler sub-assembly	
Liquid valve assembly	
Liquid valve	
Electronic expansion valve sub-assembly	
Liquid valve assembly	
Liquid valve	
Copper nut	
Copper nut	
Copper nut	
DC inverter rotary compressor	
Reactor	
Discharge temperature sensor	14159
Gas valve assembly	
Gas valve	
Gas valve	
Suction pipe assembly	
Pressure switch	
Accumulator for cylinder	
DR module box sub-assembly	
Pipe joint sub-assembly	
Pipe joint sub-assembly	
Pipe joint sub-assembly	
Pipe joint sub-assembly	
Pipe temperature sensor	
Compressor wire sub-assembly	

Rinnai **Pro Series Multi Room Outdoor (MON5H13B)**

This diagram is provided to assist you to identify parts if replacement is necessary. Contact your place of purchase or the manufacturer to enquire about parts, availability and/or service.



Ref.	Description	Part No.
1	Combination sensor	14210
2	Pipe temperature sensor	14211
3	Rear net	
4	Condenser assembly	
5	Fan motor support sub-assembly	
6	Brushless DC motor	14212
7	Axial flow fan	
8	Front panel assembly	
8.1	Air outlet grille	14213
10	Partition board assembly	
11	Chassis assembly	
12	Valve plate	
13	Front right clapboard assembly	

Ref.	Description	Part No.
14	Outdoor unit data plate	
15	Rear right clapboard assembly	
15.1	Small handle	
16	Big handle assembly	
18	Top cover assembly	
19	Left side plate assembly of cabinet	
19.1	Small handle	
20	Electronic control box sub-assembly	14214
21	Terminal board sub-assembly	14215
21.2	Wire joint	
21.2	Wire joint	
21.3	Key board sub-assembly	
21.4	Electronic installing box	

Ref.

Description	Part No.
Electronic installing box sub-assembly	
U-type support with copper pipe	
Liquid valve assembly	
Liquid valve	
Direct driven electronic expansion valve	
4-way valve assembly	
Muffler	
DV inverter rotary compressor	
Gas valve assembly	
Gas valve	
Gas valve	
Copper nut	
Copper nut	
Copper nut	
Cover plate assembly	
Pipe temperature sensor	14216
Radiator sub-assembly	
Suction pipe assembly	
Discharge pipe assembly	
Pressure controller	
Gas-liquid separator	
Electronic expansion valve sub-assembly	
Hose joint assembly	
Pipe joint sub-assembly	
Hose joint assembly	
Hose joint assembly	